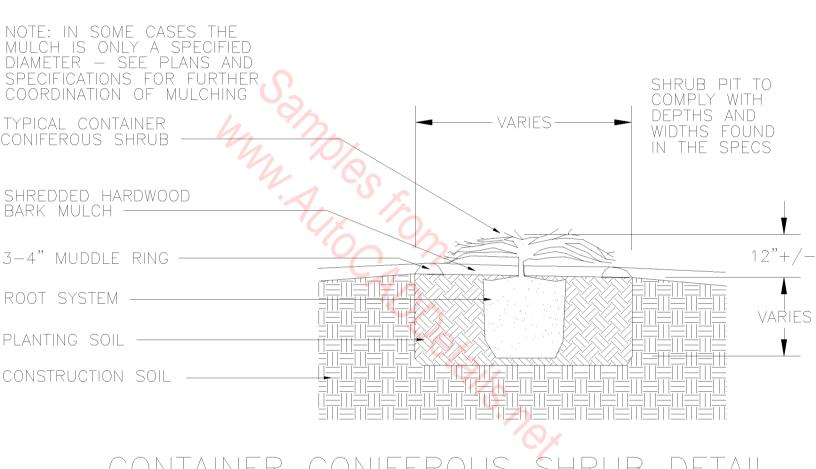
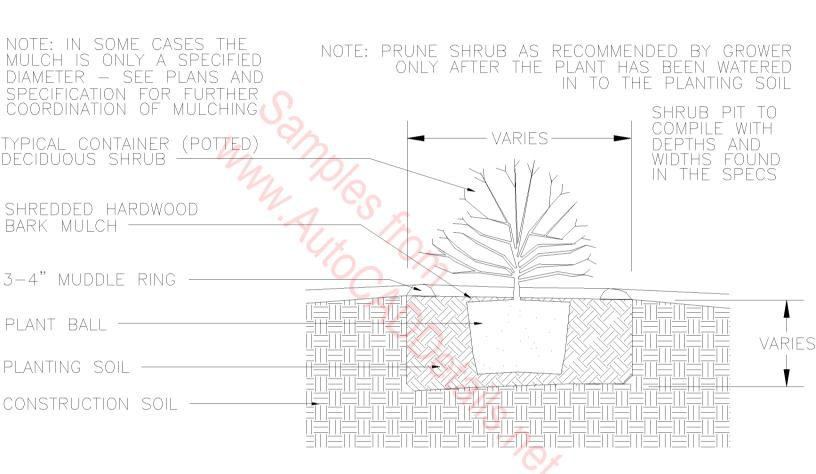


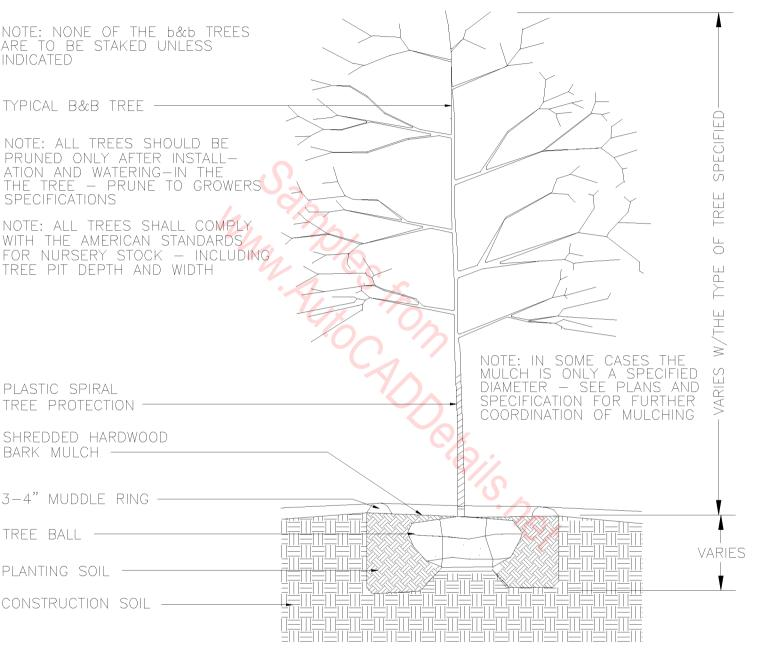
N.T.S.



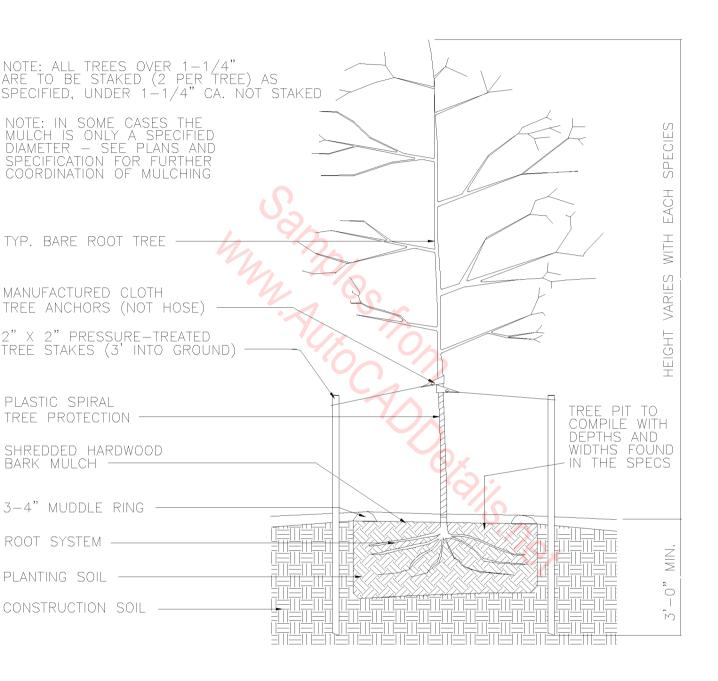
N.T.S.



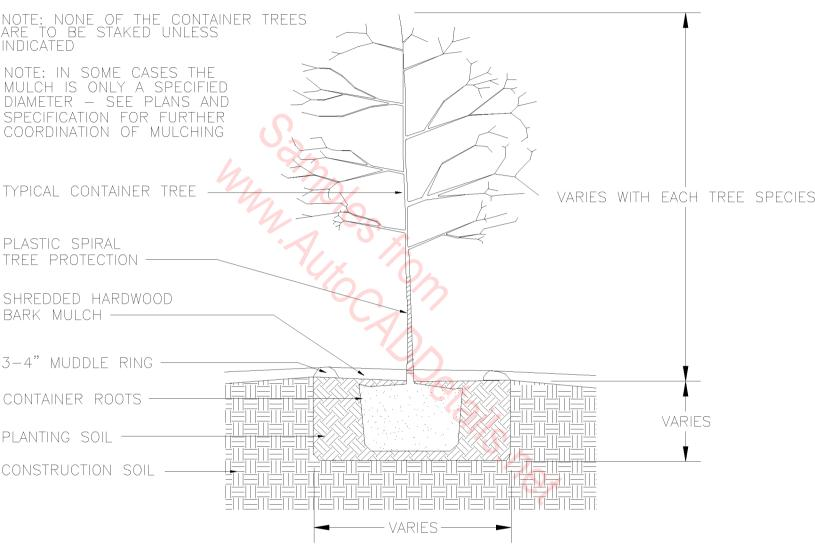
CONTANER SHRUB PLANTING DETAIL N.T.S.



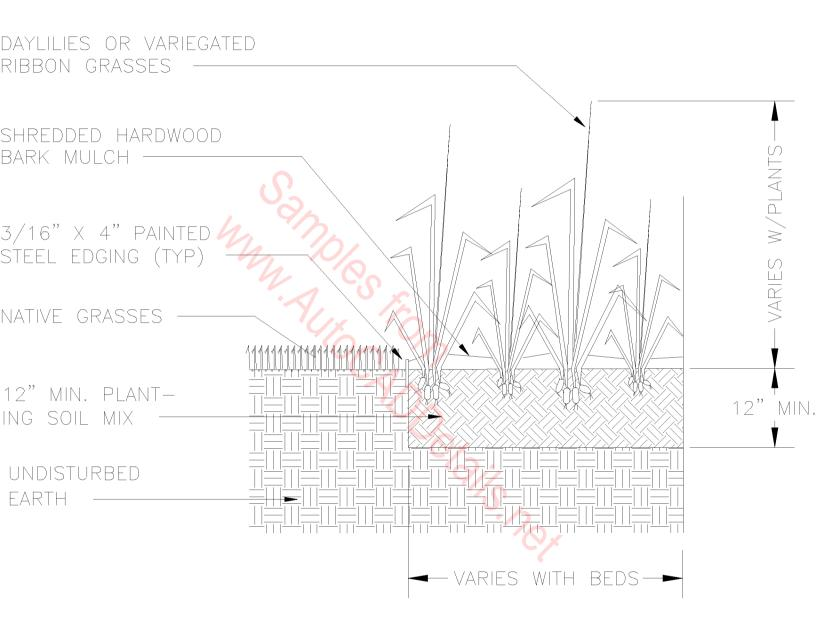
BALLED & BURLAPPED DECIDUOUS TREE DETAIL
N.T.S.



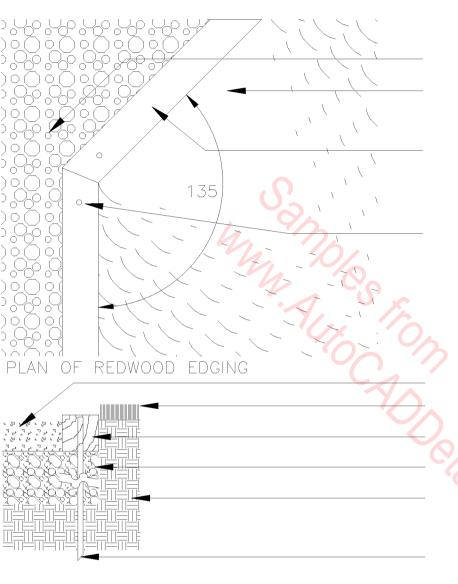
BARE ROOT DECIDUOUS TREE PLANTING DETAIL N.T.S.



CONTAINER/POTTED DECIDUOUS TREE DETAIL N.T.S.



PERENNIAL BED PLANTING DETAIL N.T.S.



SECTION OF REDWOOD EDGING

 $\frac{\text{REDWOOD}}{\text{SCALE: } 1-1/2" = 1'-0"}$

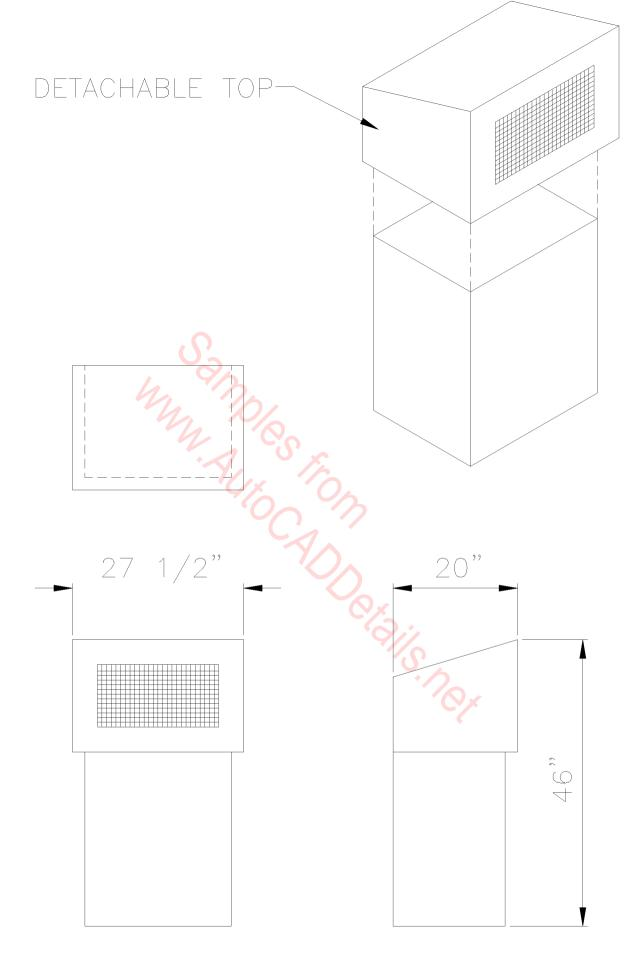
3" TYPICAL MULCH AREA
TYPICAL TURF AREA

4 X 4 REDWOOD EDGING MATERIALS

1/2 R-BAR (AS FROST STAKE AND EDGING TIE-DOWNS) - 3'-0" IN LENGTH - INTO EARTH R-BAR PLACED 3'-0" ON CENTER

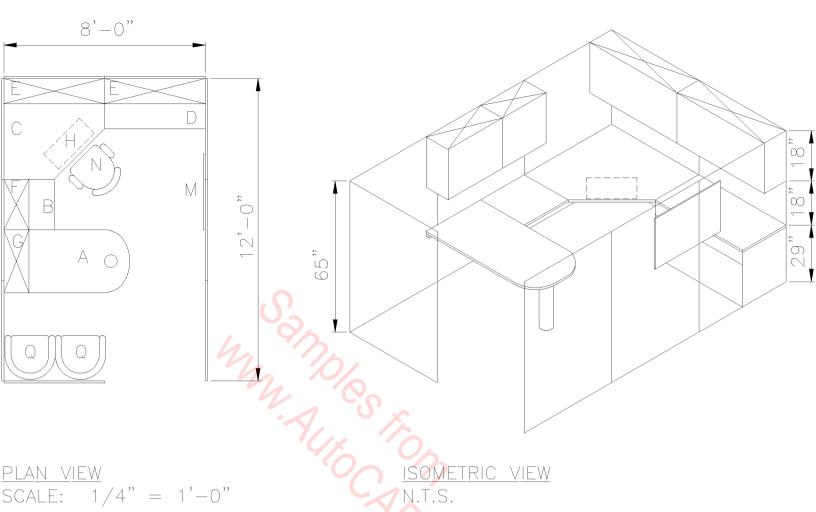
3" SHREDDED HARDWOOD BARK
TURF AREA (TYPICAL DETAIL)
4 X 4 REDWOOD EDGING MATERIALS
TYPICAL PLANTING AREA SOILS
EXISTING EARTH (NO DISRUPTION AREA)

1/2 R-BAR (AS FROST STAKE AND EDGING TIE-DOWNS) - 3'-0" IN LENGTH - INTO EARTH



<u>LECTERN</u>

SCALE: 1/2" =1'- 0"



RECOMMENDED COMPONENTS:

INDED COMPONENTS:

30"X60" PENINSULA WORK SURFACE (WS)

1 "Y04" WS

24"X48" WS

G

 \bigcirc

D E F 48" OVERHEAD FLIPPER CABINETS

OVERHEAD FLIPPER CABINET

- ADJUSTABLE KEYBOARD TRAY

- 24" TASK LIGHTS (NOT SHOWN)

- 48" TASK LIGHTS (NOT SHOWN)

1 - PENCIL DRAWER (NOT SHOWN)

- 3/6/12 STORAGE PEDESTALS (NOT SHOWN)

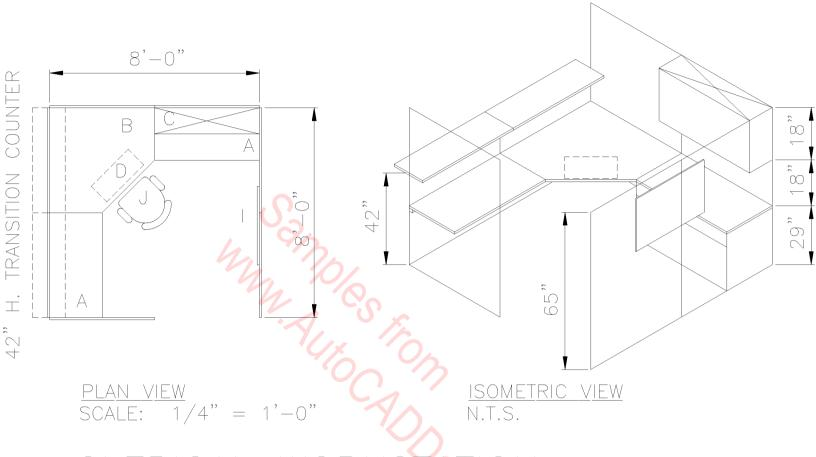
1 – WHITE MARKER BOARD M

1 - ADJUSTABLE T-ARM MGT TASK CHAIR N

1 - 48" TACK BOARD (RIGHT OF KEYBOARD TRAY (NOT SHOWN))

1 - 24" TACK BOARD (LEFT OF KEYBOARD TRAY (NOT SHOWN)) P

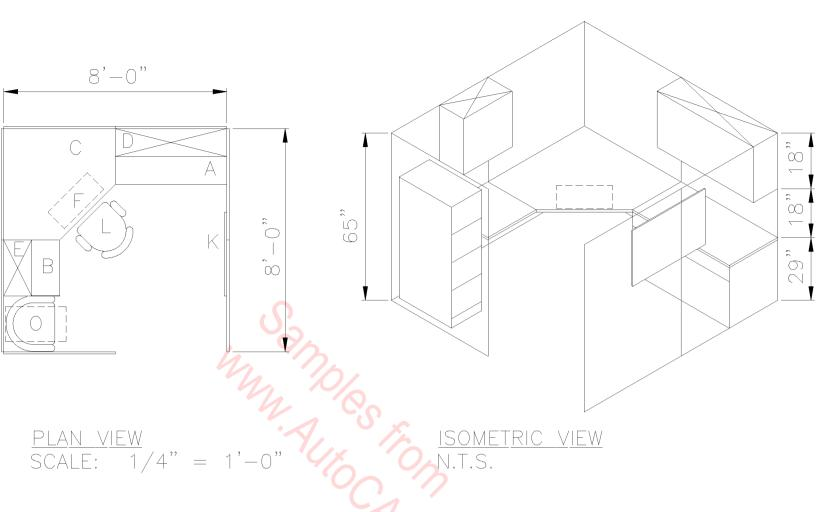
- GUEST CHAIRS



RECOMMENDED COMPONENTS:

- 24"X48" WORK SURFACES (WS) 48"X48" CORNER WS
- 48" OVERHEAD FLIPPER CABINET

 - 24" TASK LIGHT (NOT SHOWN)
 48" TASK LIGHT (NOT SHOWN) 48"
- PENCIL DRAWER (NOT SHOWN)
- G - 3/6/12 STORAGE PEDESTALS (NOT SHOWN)
- WHITE MARKER BOARD
- ADJUSTABLE T-ARM MGT TASK CHAIR
- 48" TACK BOARD (RIGHT OF KEYBOARD TRAY (NOT SHOWN))



RECOMMENDED COMPONENTS:

24"X48" WORK SURFACE (WS)

- 24"X24" WS

- 48"X48" CORNER WS

- PENCIL DRAWER (NOT SHOWN)

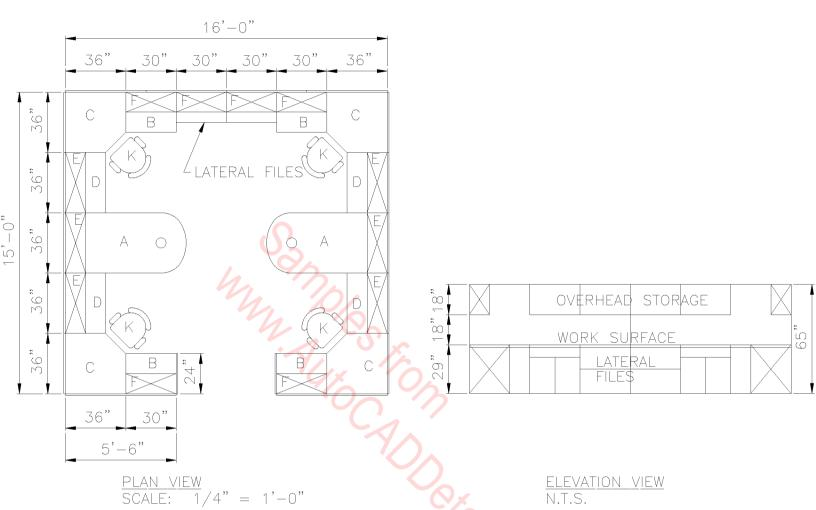
- 3/6/12 STORAGÈ PEDESTALS (NOT SHOWN)

- ADJUSTABLE T-ARM MGT TASK CHAIR

48" TACK BOARD (RIGHT OF KEYBOARD TRAY (NOT SHOWN))24" TACK BOARD (LEFT OF KEYBOARD TRAY (NOT SHOWN))

OPTIONAL COMPONENTS:

- GUEST CHAIR, SAFE, OR VERTICAL FILE



<u>Shared Workstation</u>

RECOMMENDED COMPONENTS

- A 2 36"X72" PENINSULA WORK SURFACES (WS)
- B 4 24"X30" WS
- C 4 36"X36" CORNER WS
- D 4 24"X36"WS
- E 6 36" OVERHEAD FLIPPER CABINETS
- F 6 30" OVERHEAD FLIPPER CABINETS
- G 6 24" TASK LIGHTS (NOT SHOWN)
- H 6 36" TASK LIGHTS (NOT SHOWN)
- I 4 PENCIL DRAWERS (NOT SHOWN)
- J 4 3/6/12 STORAGE PEDESTALS (NOT SHOWN)
- K 4 ADJUSTABLE T-ARM MGT TASK CHAIRS
- L 4 48" TACK BOARDS (RIGHT OF KEYBOARD TRAYS (NOT SHOWN))
- M 4 24" TACK BOARDS (LEFT OF KEYBOARD TRAYS (NOT SHOWN))

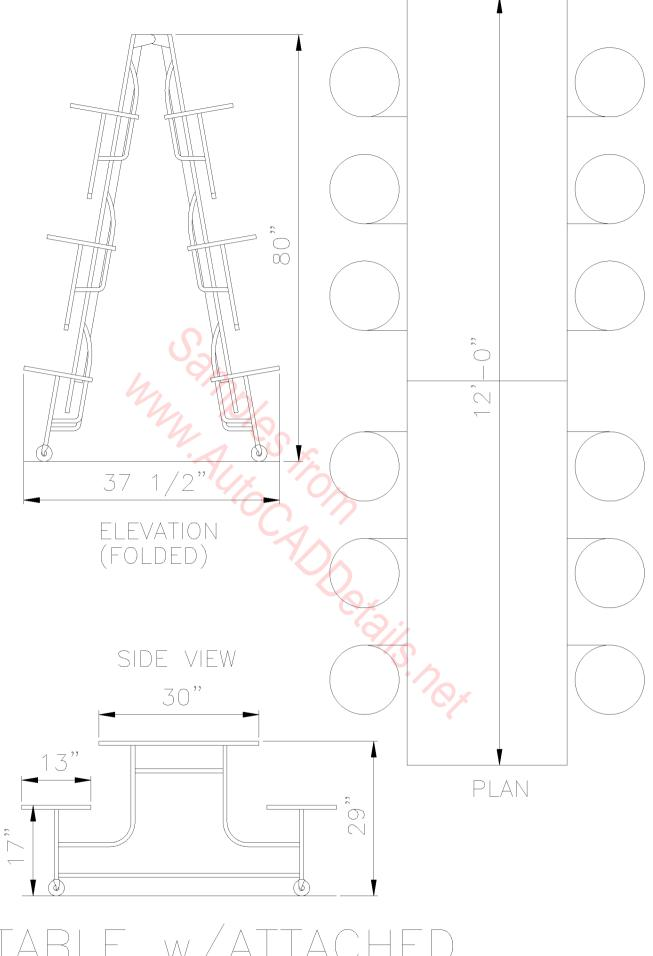


TABLE W/ATTACHED
STOOLS

SCALE: 1/2" = 1'-0'